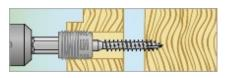
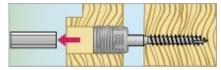
PROGRAMA PLUS FRAME SCREW, UNHARDENED

Mounting in wood, concrete, lightweight concrete and brick

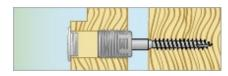




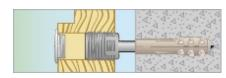
1. Mounting in wood Installation depth min. 45 mm. Drill through 14 mm holes with Frame screw drill DLT 5. If the frame is pre-drilled, installation takes place directly.



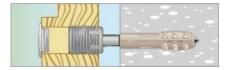
2. Use Frame screw tool UN-T or KMN, use the same tools for adjusting.



3. Cover the hole with a plastic cover in appropriate color. Also available in wood.

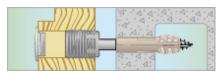


Mounting in concrete
Use Progama 70 or 90 mm
togher with Nylonplug N.
Use Frame screw tool UN-T or
KMN, use the same tools for
adjusting.

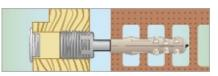


concrete
Use Programa 140 mm
togher with Nylonplug NL or
GXL. Use Frame screw tool
UN-T or KMN, use the same
tools for adjusting.

Mounting in lightweight



Mounting in hollow wall Use Programa 140 mm togher with Nylonplug NL or GXL. Use Frame screw tool UN-T or KMN, use the same tools for adjusting.



Mounting in hollow brick Use Programa 140 mm togher with Nylonplug NL or GXL. Use Frame screw tool UN-T or KMN, use the same tools for adjusting.